


LEE BROOM



BIOGRAPHY

2

LIGHTING

4

FURNITURE

6 6

ACCESSORIES

8 0

PRODUCT DETAILS



Lee Broom is one of the UK's leading product designers and a premium global design brand. With his highly original brand of luxury furniture and lighting designs, his work is recognised and retailed across the globe. Since founding the company in 2007, he has created over 100 furniture, accessory and lighting pieces, all of which are designed, manufactured and retailed under the Lee Broom brand. He has also collaborated with many other leading global brands including Christian Louboutin, Mulberry, Bergdorf Goodman and Wedgwood.

Lee Broom's designs can be seen in hotels, restaurants and homes across the world as well as on magazine covers and in newspapers internationally. His designs are both unique yet familiar as he takes classic styles and reinterprets them in new and contemporary ways with an unexpected edge.

Taking inspiration from his background in fashion design, he strives to embrace and explore new themes while keeping an overarching house style. Using the highest quality materials, combined with the latest technology, Lee Broom constantly evolves and innovates, resulting in his signature mix of classicism and modernity.

Having started out in theatre school, a beginning which has greatly influenced the sense of drama and narrative that his collections create, his career took a change of direction after he won a fashion design competition at the age of 17. This led him to meet and then go on to work for the legendary designer Vivienne Westwood, after which he studied for a degree in fashion design at Central St Martins. Fashion is still a great source of inspiration and The Guardian commented, "Lee Broom is to furniture what Marc Jacobs or Tom Ford are to fashion."

Lee Broom has won over 30 awards to date including the prestigious British Designer of the Year Award and The Queen's Award for Enterprise presented by Her Majesty The Queen at Buckingham Palace.

Presenting his collections each year in Milan, New York and London Design Weeks, he has gained a reputation for creating conceptual dynamic installations which are surreal, experiential and always unexpected.

Making design a successful global business Lee Broom's products are retailed in over 250 stores in 50 countries around the world alongside his own flagship showrooms in London and New York.





LIGHTING


AURORA

A chandelier of multiple adaptations which projects layers of ethereal rings of light created from linear LED light bulbs. Created and produced by Lee Broom, the hand blown glass bulbs contain a perpendicular LED filament which refracts against the vertical lines of the reeded glass. En masse and reflecting in the mirror-polished stainless steel rings, the overall effect ensues a glowing aura.

Aurora is a scalable chandelier in which rings ranging from a 32cm to a 109cm diameter can be installed individually or connected together to create a tailored chandelier.











ECLIPSE

Eclipse is a lighting collection in both its name and inspiration. Mirror-polished stainless steel and acrylic discs interact, dissect and obscure, which both eclipses and reveals its illumination to the viewer at the same time. Available as a single pendant light, chandelier and table lamp, Eclipse has a sculptural silhouette with a mobile-like quality that changes at every angle. Finished in polished chrome or polished gold, Eclipse acts as a mirror, reflecting and refracting light and featuring LED lighting systems custom-designed and developed by Lee Broom. Using the refractive properties of an etched 10mm solid acrylic core and concealed LED technology to create a diffused halo, the design highlights Lee Broom's technical craftsmanship and innovation.







ORION

Orion comprises modular lights with opposing opaque and solid polished gold or gunmetal spheres along with opaque and solid polished gold or gunmetal tubes. Individually, these can be hung horizontally or vertically and when used in multiples create bespoke constellations of light with infinite adaptations. The lights are technically innovative with concealed LEDs that create a warm glow reflecting against the polished globes and tubes. The celestial-inspired collection has been designed around sculptural and spherical forms, which are both conceptual yet elegant.








LENS FLAIR

Inspired by telescopic lenses and the technique of horizontal and vertical refractions, Lens Flair is a product comprising two halves, seamlessly combining the solid and the transparent. A detailed cross-cut lens emits a soft deflected light, which is juxtaposed by a contemporary solid casing in brushed brass or matte black finishes. This striking new piece is available as a Pendant Light and Table Lamp. Lens Flair makes a bold statement by itself, or multiple pendants can be hung to create a more impactful installation.








LITTLE LENS FLAIR

At 20cm (7 ½ in), Little Lens Flair is a scaled-down new adaptation of the popular Lens Flair collection. Inspired by telescopic lenses and the art of horizontal and vertical refractions, Little Lens Flair is a piece of two halves, seamlessly combining the solid and the transparent. A detailed cross-cut lens emits a soft deflected light, which is juxtaposed by contemporary solid casing in brushed brass or matte black finishes. The beautiful adaptable piece is available as a Pendant Light, Table Lamp and Chandelier.







CRESCENT

A new twist on the classic globe light, Crescent Light is an illuminated sphere sliced asymmetrically in half to reveal a crescent-shaped brushed brass fascia. At 40cm / 15 ³/₄ inch diameter and containing a high power LED bulb, Crescent Light has presence and luminosity, seamlessly combining the solid and the opaque. Also available is the Crescent Table Lamp, nestling the sliced sphere on a ring of brushed brass.








MINI CRESCENT

A miniature version of the Crescent Light, Mini Crescent is a $20 \, \text{cm} / 7 \, \%$ in sphere sliced asymmetrically in half to reveal a crescent-shaped brushed brass fascia. Further options available include Mini Crescent Chandeliers, composed of three or five pendants hung from a brushed brass canopy and the Mini Crescent Ceiling Light, which allows the shade to be mounted directly on the ceiling. Completing the family is the Mini Crescent Table Lamp.







FULCRUM LIGHT

Designed from the exploration of pivots and supports, Fulcrum Light is a slimline and elegant pendant of polished gold, polished chrome or matte black cylinders suspended around a central sphere. The exposed light bulb symmetrically mimics the silhouette of the sphere. The Fulcrum is also available as a three piece chandelier and five piece chandelier with matching finish canopy.








CAROUSEL

Inspired by the merry-go-round ride of a traditional fairground, Carousel is a pendant light with a heavyweight presence that floats gently in space. Cylinders of polished gunmetal, polished gold, polished chrome or matte black, each house an inset LED lighting element resulting in a spectacular yet playful ring of light. Carousel is 60cm / 23 % inches featuring 30 LED light bulbs. Carousel XL is 120cm / 47 1/4 inches and features 60 LED light bulbs. Both are suspended from a matching circular canopy by steel tensile wires.







CHAMBER

Housing a sculptural Carrara marble diffuser within a lead crystal vessel, Chamber expresses the unexpected translucent qualities of marble in a compelling decorative pendant. With its gentle luminosity and directional downlight, Chamber is available in two sizes and lends itself to being hung in clusters as well as individually. Also available as a three piece chandelier and five piece chandelier with satin white canopy.







TUBE

Skillfully milled from a single piece of Carrara marble and finished at each end with bands of brushed brass or polished chrome, Tube contains a strip of LED light source resulting in what appears to be a solid length of warm glowing stone. The unique veins of each piece of marble means no two lights are exactly the same. A handcrafted twist on the traditional fluorescent tube light. Also available as a wall mounted light.








CRYSTAL TUBE

Composed of a decoratively patterned length of hand-cut glass capped at each end with brushed brass or polished chrome, Crystal Tube contains a slender LED light source resulting in a sparkling beam of light. A luxurious reimagining of the standard fluorescent tube light, Crystal Tube is suspended from both ends by a thin steel tensile wire allowing it to be hung horizontally. Also available as a wall mounted light.



CRYSTAL BULB

Taking inspiration from the delicate craftsmanship of crystal cutting, Crystal Bulb combines industrial influences with decorative qualities, transforming the everyday light bulb into a beautiful ornamental light fitting. Each Crystal Bulb is handcrafted using traditional techniques and hand cut with a classic crystal pattern inspired by traditional whiskey glasses and decanters. Crystal Bulb is available in a Clear or Frosted finish and the collection includes a brushed brass or polished chrome pendant, polished gold table lamp, three piece chandelier and five piece chandelier. Crystal Bulb is also available as a brushed brass wall light and ceiling light. The Crystal Bulb features a warm white LED, which is replaceable.












DECANTERLIGHT

Crafted from hand cut crystal, Decanterlights are inspired by the vintage drinks decanters found in a traditional British drawing room. Referencing three classic decanter shapes, the Square, Bell and Tulip pendants produce a warm, welcoming glow and refracted light casts intricate shadows on surrounding surfaces. A five-piece and three-piece chandelier suspends a selected mix of shades at different heights to create a stunning lighting centerpiece. Decanterlights are also available in a straight cut version, using the same decanter vessels with a vertical cut pattern to add a modern twist.







ACID MARBLE

A layer of white Carrara marble and acid yellow tinted optical acrylic are sandwiched together to form an illuminated circular diffuser for the sculptural Acid Marble Table Lamp. Set into a solid Nero Marquina marble base, the veins of the Carrara marble are visible through the optical disc allowing the marble to appear yellow, giving this very classic material a playful twist.





FURNITURE

HANGING HOOP CHAIR

Suspended by a chain, two circular steel hoops join to create Hanging Hoop Chair, a modern swing chair with an iconic outline. The angled inner hoop supports a padded backrest that is perfectly aligned with the hemispherical seat, both of which are upholstered in Kvadrat wool. The frame is available in matte black and brushed brass plated finishes.

67





SHADOW CABINET

The Shadow Cabinet is a hand made contemporary piece playing with the concept of optical illusion with traditional crafted materials. A series of triangular facets run vertically down the front of the cabinet with one side in American walnut and the other in brushed brass. From one angle the Shadow pieces appear to be all wood and from the other all brass. Sitting under a solid piece of brushed brass, the cupboards of the Shadow Cabinet are cleverly disguised within the vertical geometry.



TIME MACHINE

Time Machine is an exclusive statuesque marble grandfather clock measuring 168.5cm / 66 % inches high. Hand-crafted from Carrara marble, the monolithic and commanding structure features a traditional engineered clock mechanism with solid brass pendulum, weight and hands. Limited to an edition of 10.

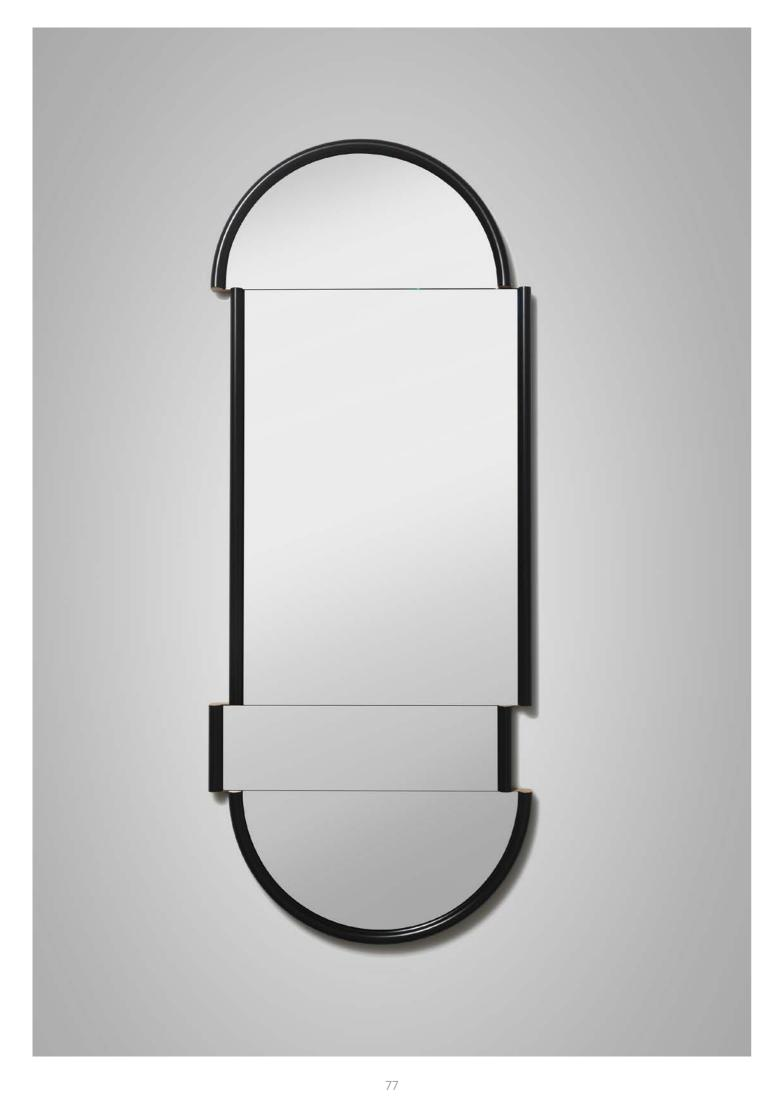
73




SPLIT MIRROR

A precision cut mirror slice, shifted from its original position, reveals an oak trimmed section of the black frame on Split Mirror. This modern wall mirror has a distinct personality. Both the round and long variations of Split Mirror have been lacquered in a matte black finish to compliment the oak trim.









ACCESSORIES

WEDGWOOD BY LEE BROOM

A prestige capsule collection of limited edition hand-crafted Jasperware vases and bowls, the Wedgwood by Lee Broom collection is a true showcase of craftsmanship and design. With silhouettes and archetypal designs taken from Wedgwood's 250-year old archive, ornate detailing has been stripped back and the traditional Jasperware finish juxtaposed with postmodern elements to produce thoroughly cutting-edge versions of timeless classics limited to 15 editions of each of the four designs.









PODIUM

Podium is a vase, which plays with the sculptural quality of balance. Combining solid marble with transparent glass, it brings together opposing materials to create playful yet elegant pieces. The glass globe vessel is interchangeable between the round Carrara marble and square Nero Marquina marble bases, allowing the components to be selected in any combination desired. Podium creates an impact whether filled with displays of flowers or left empty as a decorative element of beautiful materiality.



FULCRUM CANDLESTICK

Fulcrum is a sculptural and monolithic candlestick whose cylindrical stem appears to balance on a central sphere. Containing a large tea light, Fulcrum Candlestick is available in solid optical crystal, white Carrara marble or black Nero Marquina marble. The small Fulcrum candlestick is $31\,\text{cm}$ / $12^{1/4}$ inches tall and the large size is $40\,\text{cm}$ / $15^{3/4}$ inches.







ON THE ROCK

On The Rock combines delicate crystal with solid Carrara marble to form a glassware collection for the modern table. Elegant crystal vessels are fused to the marble bases creating a champagne coupe, wine glass and martini glass of contrasting but complementary materials.







HALF CUT

Half Cut cleverly repurposes crystal decanter stoppers as the bases of a stunning collection of champagne coupes and wine glasses. Crystal vessels are mounted on four distinctive, hand-cut stopper designs to allow the option of matching or mixed sets.









PRODUCT DETAILS

AURORA RING I (20)

Reeded hand-blown glass bulbs & polished stainless steel ring with polished stainless steel drop rod & canopy. Reeded hand-blown glass bulbs & polished stainless steel ring with polished stainless steel drop rod & canopy.



220-240v



80w, 2700k, max 20 x 4w LED, dimmable 20 - 100% 80w, 2700k, max 20 x 4w LED

Polished stainless steel rod. Dia 1.6cm x L 50cm**

Ceiling Plate: H 6.5cm x Dia 14cm Product weight (net): 6 kg Certification: CE and CB

110-130

GU18, 4w LED, 210 lumen, 15,000 hrs, 20 x supplied GU18, 4w LED, 210 lumen, 15,000 hrs, 20 x supplied

Canopy: H 2 1/2 in x Dia 5 1/2 in Product weight (net): 13.3 lbs Certification: UL and cUL

Polished stainless steel rod. Dia 5% in x L 19 5% in**

GU18, 4w LED, 210 lumen, 15,000 hrs, 32 x supplied GU18, 4w LED, 210 lumen, 15,000 hrs, 32 x supplied

AURORA RING 2 (32)

11201/01000

Polished stainless steel rod. Dia 1.6cm x L 50cm** Ceiling Plate: H 6.5cm x Dia 14cm Product weight (net): 10 kg Certification: CE and CB

19 % in / 50cm

Polished stainless steel rod. Dia 5% in x L 19 5% in** Canopy: H 2 1/2 in x Dia 5 1/2 in Product weight (net): 22 lbs Certification: UL and cUL

AURORA RING 3 (45)

 $Reeded\ hand-blown\ glass\ bulbs\ \&\ polished\ stainless\ steel\ ring\ with\ polished\ stainless\ steel\ drop\ rod\ \&\ canopy.$



180w, 2700k, max 45 x 4w LED, dimmable 20 -100% 180w, 2700k, max 45 x 4w LED, dimmable 20 -100%

Polished stainless steel rod, Dia 1.6cm x L 50cm** Ceiling Plate: H 6.5cm x Dia 14cm

Product weight (net): 14 kg Certification: CE and CB

GU18, 4w LED, 210 lumen, 15,000 hrs, 45 x supplied GU18, 4w LED, 210 lumen, 15,000 hrs, 45 x supplied

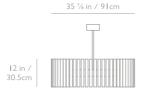
Polished stainless steel rod, Dia 5% in x L 19 5% in** Canopy: H 2 ½ in x Dia 5 ½ in

Product weight (net): 3 I lbs Certification: UL and cUL

AURORA RING 4 (60)

Reeded hand-blown glass bulbs & polished stainless steel ring with polished stainless steel drop rod & canopy.





240w, 2700k, max 60 x 4w LED, dimmable 20 - 100% 240w, 2700k, max 60 x 4w LED, dimmable 20 - 100%

Polished stainless steel rod, Dia 1.6cm x L 50cm


Ceiling Plate: H 6.5cm x Dia 14cm Product weight (net): 19 kg Certification: CE and CB

GU18, 4w LED, 210 lumen, 15,000 hrs. 60 x supplied GU18, 4w LED, 210 lumen, 15,000 hrs. 60 x supplied

Polished stainless steel rod, Dia 5% in x L 19 5% in** Canopy: H 2 ½ in x Dia 5 ½ in Product weight (net): 42 lbs Certification: UL and cUL

AURORA RING 5 (72)

Reeded hand-blown glass bulbs & polished stainless steel ring with polished stainless steel drop rod & canopy. Reeded hand-blown glass bulbs & polished stainless steel ring with polished stainless steel drop rod & canopy.




288w, 2700k, max 72 x 4w LED, dimmable 20 -100% 288w, 2700k, max 72 x 4w LED, dimmable 20 -100%

Polished stainless steel rod. Dia 1.6cm x L 50cm** Ceiling Plate: H 6.5cm x Dia 14cm Product weight (net): 24 kg Certification: CE and CB

 $GU18, 4w \ LED, 210 \ lumen, \ 15,000 \ hrs, \ 72 \times supplied \\ GU18, 4w \ LED, 210 \ lumen, \ 15,000 \ hrs, \ 72 \times supplied$

Polished stainless steel rod. Dia 5% in x L 19 5% in* Canopy: H 2 ½ in x Dia 5 ½ in Product weight (net): 53 lbs Certification: UL and cUL

AURORA TIERED CHANDELIERS





2 Tier Chandelie



3 Tier Chandelier



4 Tier Chandelie

Aurora can be customised to create tiered chandeliers by connecting together any of the five Aurora Rings listed above. Pictured (above far left):

Aurora 3 Tier Chandelier - consisting of one Aurora Ring 3 (45) and two Aurora Ring 2 (32).

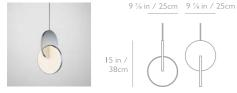
ECLIPSE PENDANT LIGHT POLISHED GOLD

Opal acrylic & polished gold with transparent cord, steel tensile wire and polished gold canopy.

** Supplied with 50cm (19 % in) length rod as standard, giving overall drop height of 75.25cm (29 % in) from ceiling to underside of bulb (single Aurora Ring). The rod length can be adjusted in increments of 16cm (6 1/4 in), 50cm (19 % in) & 100cm (39 % in) or a combination of. The overall drop height will change accordingly.

ECLIPSE PENDANT LIGHT POLISHED CHROME

Opal acrylic & polished chrome with transparent cord, steel tensile wire and polished chrome canopy



9.1w, 2700k, 466 lumen, dimmable 220-240vAC Input, 24VDC Output Separate LED driver required Cable: 500cm with transparent casing & tensile wire, adjustable.

Certification: CE and CB

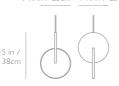
Ceiling Plate: H 3cm x Dia 12cm, polished chrome Product weight (net): 2.96 kg

9. lw, 2700k, 466 lumen, dimmable I 10-130vAC Input, 24VDC Output Separate LED driver required Cord: 196 % in with transparent casing & tensile wire, adjustable. Canopy: H I 1/8 in x Dia 4 3/4 in, polished chrome Product weight (net): 6.5 lbs

Certification: UL and cUL

9. lw, 2700k, 466 lumen, dimmable 220-240vAC Input, 24VDC Output Separate LED driver required Cable: 500cm with transparent casing &tensile wire, adjustable. Ceiling Plate: H 3cm x Dia 12cm, polished gold

9 % in / 25cm 9 % in / 25cm



Product weight (net): 2.96 kg

9.1 w, 2700k, 466 lumen, dimmable I 10-I30vAC Input, 24VDC Output Separate LED driver required Cord: 196 % in with transparent casing &tensile wire, adjustable. Canopy: H I 1/8 in x Dia 4 3/4 in, polished gold Product weight (net): 6.5 lbs Certification: UL and cUL

ECLIPSE TABLE LAMP POLISHED CHROME

Opal acrylic & polished chrome with silver fabric cord and in-line dimmer switch



9.1w, 2700k, 431 lumen, dimmable Cable: 200cm with silver fabric outer, in-line dimi switch & UK or EU plug Product weight (net): 4.38 kg Certification: CE and CB

switch & US plug Product weight (net): 9.66 lbs

9 % in / 25cm 9 % in / 25cm

9.1w, 2700k, 431 lumen, dimmable Cord: 78 ¾ in with silver fabric outer, in-line dimmer

Certification: UL and cUL

ECLIPSE TABLE LAMP POLISHED GOLD

Opal acrylic & polished gold with gold fabric cord and in-line dimmer switch



Certification: CE and CB

220-240v

Opal acrylic & polished gold with transparent cord, steel tensile wire and polished gold canopy

9% in /25cm 9% in /25cm

13 ¾ in / 35cm

9.1 w, 2700k, 431 lumen, dimmable Cable: 200cm with silver fabric outer, in-line dim switch & UK or EU plug Product weight (net): 4.38 kg

Certification: UL and cUL

9.1w, 2700k, 431 lumen, dimmable Cord: 78 3/4 in with silver fabric outer, in-line dimme switch & US plug Product weight (net): 9.66 lbs

ECLIPSE CHANDELIER 3 PIECE POLISHED CHROME ECLIPSE CHANDELIER 3 PIECE POLISHED GOLD

 $13 \frac{3}{4}$ in / 35cm

Opal acrylic & polished chrome with transparent cord, steel tensile wire and polished chrome canopy.



SUGGESTED 51 ½ in / 130cm

27.3w 2700k dimmable 220-240vAC Input, 24VDC Output Separate LED driver required Cable: 3 x 500cm with transparent casing 8 tensile wire, adjustable. Ceiling Plate: H 3.5cm x Dia 35cm, polished chrome Product weight (net): 12.38 kg

27.3w 2700k dimmable 110-130vAC Input, 24VDC Output Separate LED driver required Cord: 3 x 196 % in with transparent casing & tensile wire, adjustable Canopy: H I 3/8 in x Dia 13 3/4 in, polished chrome Product weight (net): 27.29 lbs Certification: UL and cUL

SUGGESTED 51 ½ in / 130cm

27.3w 2700k dimmable 220-240vAC Input, 24VDC Output Separate LED driver required Cable: 3 x 500cm with transparent casing & tensile wire, adjustable. Ceiling Plate: H 3.5cm x Dia 35cm, polished gold Product weight (net): 12.38 kg

27.3w 2700k dimmable 110-130vAC Input, 24VDC Output Separate LED driver required Cord: 3 x 196 % in with transparent casing & tensile wire, adjustable. Canopy: H I 3/4 in x Dia 13 3/4 in, polished gold Product weight (net): 27.29 lbs Certification: UL and cUL

ORION GLOBE LIGHT POLISHED GOLD

Opal glass & polished gold with transparent cord, steel tensile wires and polished gold mini canopies



Separate LED driver required

Product weight (net): 2.41 kg

Certification: CE and CB

adjustable. Horizontal or vertical suspensi

Ceiling Plate: 2 x, H 1.55cm x Dia 4cm

Certification: CE and CB







6.2w, 2700k, 377 lumen, dimmable, CRI 85 I 10-130vAC Input, 24VDC Output Separate LED driver required Cable: 500cm with transparent casing & tensile wire Cord: 196 % in with transparent casing & tensile wire, adjustable. Horizontal or vertical suspension Canopy: 2 x, H % in x Dia I % in Product weight (net): 5.31 lbs Certification: UL and cUL

ORION TUBE LIGHT POLISHED GOLD

Odal acrylic & polished gold with transparent cord, steel tensile wires and polished gold mini canopies



Certification: CE and CB



16.8w, 2700k, 1069 lumen, dimmable, CRI 85 220-240vAC Input, 24VDC Output Separate LED driver required Cable: 500cm with transparent casing & tensile wi adjustable. Horizontal or vertical suspension Ceiling Plate: 2 x, H 1.55cm x Dia 4cm

16.8w, 2700k, 1069 lumen, dimmable, CRI 85 110-130vAC Input, 24VDC Output Separate LED driver required Cord: 196 % in with transparent casing & tensile wire, adjustable. Horizontal or vertical suspension Canopy: 2 x, H 5% in x Dia 1 5% in Product weight (net): 3.86 lbs Certification: UL and cUL

ORION TUBE LIGHT POLISHED GUNMETAL

Opal acrylic & polished gunmetal with transparent cord, steel tensile wire and polished gunmetal mini canopies.



Product weight (net): 1.75 kg

Certification: CE and CB



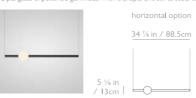
vertical option

16.8w, 2700k, 1069 lumen, dimmable, CRI 85 220-240vAC Input, 24VDC Output Separate LED driver required Cable: 500cm with transparent casing & tensile wire adjustable. Horizontal or vertical suspension Ceiling Plate: 2 x. H 1.55cm x Dia 4cm Product weight (net): 1.75 kg Certification: CE and CB

16.8w, 2700k, 1069 lumen, dimmable, CRI 85 I 10-130vAC Input, 24VDC Output Separate LED driver required Cord: 196 % in with transparent casing & tensile wire, adjustable, Horizontal or vertical suspension Canopy: 2 x, H 5% in x Dia I 5% in Product weight (net): 3.86 lbs Certification: UL and cUL

ORION GLOBE LIGHT POLISHED GUNMETAL

Opal glass & polished gunmetal with transparent cord, steel tensile wire and polished gunmetal mini canopies



6.2w, 2700k, 377 lumen, dimmable, CRI 85 220-240vAC Input, 24VDC Output Separate LED driver required Cable: 500cm with transparent casing & tensile wire adjustable. Horizontal or vertical suspension Ceiling Plate: 2 x. H 1.55cm x Dia 4cm Product weight (net): 2.41 kg

6.2w, 2700k, 377 lumen, dimmable, CRI 85 I 10-130vAC Input, 24VDC Output Separate LED driver required Cord: 196 % in with transparent casing & tensile wire, adjustable. Horizontal or vertical suspension Canopy: 2 x. H 5% in x Dia I 5% in Product weight (net): 5.31 lbs Certification: UL and cUL

PRODUCT DETAILS MAY CHANGE. FOR LATEST INFORMATION PLEASE VISIT WWW.LEEBROOM.COM

LENS FLAIR PENDANT LIGHT MATTE BLACK

Matte black steel dome & transparent polycarbonate lens with black fabric cord & matte black steel canopy. 15 3/4 in / 40cm



12w, 2700k, dimmable, max 40w

Cable: 300cm with black fabric outer, adjustable Ceiling Plate: H 3cm x Dia 12cm, matte black steel Product weight (net): 3.44 kg Certification: CE and CB

10w, 2700k, dimmable, max 40w

Cord: 118 1/8 in with black fabric outer, adjustable Canopy: H I 1/8 in x Dia 4 3/4 in, matte black steel Product weight (net): 7.58 lbs Certification: UL and cUL

LENS FLAIR PENDANT LIGHT BRUSHED BRASS

Brushed brass steel dome & transparent polycarbonate lens with gold fabric cord & brushed brass steel canopy 15 3/4 in / 40cm





12w, 2700k, dim

Cable: 300cm with gold fabric outer, adjustable Product weight (net): 3.44 kg Certification: CE and CB

Cord: 118 1/8 in with gold fabric outer, adjustable Ceiling Plate: H 3cm x Dia 12cm, brushed brass steel Canopy: H I 1/8 in x Dia 4 3/4 in, brushed brass steel Product weight (net): 7.58 lbs Certification: UL and cUL

LENS FLAIR TABLE LAMP MATTE BLACK

Matte black steel dome & transparent polycarbonate lens with black fabric cord & matte black steel base. 15 3/4 in / 40cm







12w, 2700k, dimmable, max 40w Bulb:

E27, 12w LED, 1055 Jumen, 25,000 hrs. 1 x supplied E26, 10w LED, 800 Jumen, 25,000 hrs. 1 x supplied Cable: 200cm with black fabric outer, in-line switch & Cord: 78 3/4 in with black fabric outer, in-line switch UK or EU plug

Product weight (net): 3.94 kg Certification: CE and CB

10w 2700k dimmable max 40w Bulb:

& US plug

Product weight (net): 8.69 lbs Certification: UL and cUL

LENS FLAIR TABLE LAMP BRUSHED BRASS

Brushed brass steel dome & transparent polycarbonate lens with gold fabric cord & brushed brass steel base. 15 ¾ in / 40cm



45cm



12w 2700k dimmable max 40w

E27, 12w LED, 1055 Jumen, 25,000 hrs, 1 x supplied E26, 10w LED, 800 Jumen, 25,000 hrs, 1 x supplied UK or EU plug

Product weight (net): 3.94 kg Certification: CE and CB

10w, 2700k, dimmable, max 40w Bulb:

Cable: 200cm with gold fabric outer, in-line switch & Cord: 78 ¾ in with gold fabric outer, in-line switch & US plug

Product weight (net): 8.69 lbs Certification: UL and cUL

LITTLE LENS FLAIR PENDANT LIGHT MATTE BLACK

Matte black steel dome & transparent polycarbonate lens with black fabric cord & matte black steel canopy



5w. 2700k, dimmable, max 25w LED Bulb: E27, 5w LED, 470 lumen, 15,000 hrs, 1 x supplied Cable: 300cm with black fabric outer, adjustable

Product weight (net): 0.85 kg

Certification: CE and CB

4.5w. 2700k, dimmable, max 25w LED

E26, 4.5w LED, 350 lumen, 15,000 hrs, 1 x supplied Cord: 118 1/8 in with black fabric outer, adjustable Ceiling Plate: H 3cm x Dia 12cm, matte black steel Canopy: H I 1/8 in x Dia 4 3/4 in, matte black steel Product weight (net): 1.9 lbs Certification: UL and cUL

4

7 % in

5w. 2700k, dimmable, max 25w LED E27, 5w LED, 470 lumen, 15,000 hrs, 1 x supplied

Cable: 300cm with gold fabric outer, adjustable Product weight (net): 0.85 kg Certification: CE and CB

LITTLE LENS FLAIR PENDANT LIGHT BRUSHED BRASS

7 % in / 20cm

Brushed brass steel dome & transparent polycarbonate lens with gold fabric cord & brushed brass steel canopy

4.5w. 2700k. dimmable. max 25w LED

E26, 4.5w LED, 350 lumen, 15,000 hrs, 1 x supplied Cord: I18 1/8 in with gold fabric outer, adjustable Ceiling Plate: H 3cm x Dia 12cm, brushed brass steel Canopy: H I 1/8 in x Dia 4 3/4 in, brushed brass steel Product weight (net): 1.9 lbs Certification: UL and cUL

LITTLE LENS FLAIR TABLE LAMP MATTE BLACK

Matte black steel dome & transparent polycarbonate lens with black fabric cord & matte black steel base.



5w, 2700k, dimmable, max 25w LED

Product weight (net): I kg Certification: CE and CB

E27, 5w LED, 470 lumen, 15,000 hrs, 1 x supplied

UK or EU plug

4.5w, 2700k, dimmable, max 25w LED E26, 4.5w LED, 350 lumen, 15,000 hrs, 1 x supplied Cable: 200cm with black fabric outer, in-line switch & Cord: 78 3/4 in with black fabric outer, in-line switch & US plug

Product weight (net): 2.2 lbs Certification: UL and cUL

LITTLE LENS FLAIR TABLE LAMP BRUSHED BRASS

Brushed brass steel dome & transparent polycarbonate lens with gold fabric cord & brushed brass steel base.



8 % in /



5w, 2700k, dimmable, max 25w LED

Certification: CE and CB

101

E27, 5w LED, 470 lumen, 15,000 hrs, 1 x supplied Cable: 200cm with gold fabric outer, in-line switch & $\,$ Cord: 78 $^{3}\!\!/_{\!4}$ in with gold fabric outer, in-line switch &UK or EU plug Product weight (net): I kg

US plug

4.5w, 2700k, dimmable, max 25w LED E26, 4.5w LED, 350 lumen, 15,000 hrs, 1 x supplied

Product weight (net): 2.2 lbs Certification: UL and cUL

LITTLE LENS FLAIR CHANDELIER 3 PIECE BLACK

Matte black steel dome & transparent polycarbonate lens with black fabric cord & matte black steel canopy. 13 3/4 in / 35cm



35 % in / 90cm

SUGGESTED

15w, 2700k, dimmable, max 3 x 25w LED

E27, 5w LED, 470 lumen, 15,000 hrs, 3 x supplied Cable: 3 x 300cm with black fabric outer, adjustable Product weight (net): 2.55 kg Certification: CE and CB

110-130v

13.5w, 2700k, dimmable, max 3 x 25w LED

E26, 4.5w LED, 350 lumen, 15,000 hrs, 3 x supplied Cord: 3 x 118 1/8 in with black fabric outer, adjustable Ceiling Plate: H 3.5cm x Dia 35cm, matte black steel Canopy: H 1 3/4 in x Dia 13 3/4 in, matte black steel Product weight (net): 5.6 lbs Certification: UL and cUL

LITTLE LENS FLAIR CHANDELIER 3 PIECE BRASS

Brushed brass steel dome & transparent polycarbonate lens with gold fabric cord & brushed brass steel canopy



15w, 2700k, dimmable, max 3 x 25w LED

220-240v

E27. 5w LED. 470 lumen, 15,000 hrs, 3 x supplied Cable: 3 x 300cm with gold fabric outer, adjustable Ceiling Plate: H 3.5cm x Dia 35cm, brushed brass Product weight (net): 2.55 kg Certification: CE and CB

13.5w, 2700k, dimmable, max 3 x 25w LED

E26, 4.5w LED, 350 lumen, 15,000 hrs, 3 x supplied Cord: 3 x 118 1/8 in with gold fabric outer, adjustable Canopy: H I 3/8 in x Dia 13 3/4 in, brushed brass steel Product weight (net): 5.6 lbs Certification: UL and cUL

CRESCENT PENDANT LIGHT

Opal acrylic & brushed brass with gold fabric cord & brushed brass steel canopy



13w, 2700k, 400 lumen, dimmable, max 40w

Cable: 300cm with gold fabric outer, adjustable Product weight (net): 2.7 kg Certification: CE and CB

15 in / 38cm

I Iw. 2700k, 400 lumen, dimmable, max 40w

Cord: 118 1/8 in with gold fabric outer, adjustable Ceiling Plate: H 3cm x Dia 12cm, brushed brass steel Canopy: H I 1/8 in x Dia 4 3/4 in, brushed brass steel Product weight (net): 5.9 lbs Certification: UL and cUL

CRESCENT TABLE LAMP

Opal acrylic & brushed brass with gold fabric cord, in-line switch & brushed brass steel base.



48.5cm



15 in / 38cm

13w 2700k 400 lumen dimmable max 40w

Cable: 200cm with gold fabric outer, in-line switch & UK or EU plug

& US plug Product weight (net): 3.2 kg Certification: CE and CB

I I.w. 2700k, 400 lumen, dimmable, max 40w

Cord: 78 3/4 in with gold fabric outer, in-line switch

> Product weight (net): 7.05 lbs Certification: UL and cUL

MINI CRESCENT PENDANT LIGHT

Opal acrylic & brushed brass with gold fabric cord & brushed brass steel canopy.



7 % in / 20cm

6.3w. 2700k. 270 Jumen, dimmable, max 25w Cable: 300cm with gold fabric outer, adjustable

Ceiling Plate: H 3.5cm x Dia 35cm, brushed brass

Product weight (net): 4.75 kg

Certification: CE and CB

Cord: 118 1/8 in with gold fabric outer, adjustable Ceiling Plate: H 3cm x Dia 12cm, brushed brass steel Canopy: H 1 1/8 in x Dia 4 3/4 in, brushed brass steel Product weight (net): 2.4 lbs Certification: UL and cUL

9w. 2700k. 380 Jumen, dimmable, max 25w

MINI CRESCENT TABLE LAMP

Opal acrylic & brushed brass with gold fabric cord, in-line switch & brushed brass steel base.





6.3w. 2700k. 270 lumen, dimmable, max 25w E27, 6.3w LED, 470 lumen, 25,000 hrs, I x supplied

Cable: 200cm with gold fabric outer, in-line switch & UK or EU plug Product weight (net): 0.95 kg Certification: CE and CB

9w. 2700k. 380 lumen, dimmable, max 25w

E26, 9w LED, 800 lumen, 25,000 hrs, 1 x supplied Cord: 78 ¾ in with gold fabric outer, in-line switch & US plug

Product weight (net): 2 lbs Certification: UL and cUL

MINI CRESCENT CHANDELIER 5 PIECE

Opal acrylic & brushed brass with gold fabric cord & brushed brass steel canopy. 17 3/4 in / 45cm



PRODUCT DETAILS MAY CHANGE. FOR LATEST INFORMATION PLEASE VISIT WWW.LEEBROOM.COM

102

SUGGESTED 35 % in in .

45w, 2700k, 990 lumen, dimmable, max 5 x 25w

E26, 9w LED, 800 lumen, 25,000 hrs, 5 x supplied Cord: $5 \times 118 \frac{1}{8}$ in with gold fabric outer, adjustable Canopy: H I 3/8 in x Dia 17 3/4 in, brushed brass steel Product weight (net): 18.1 lbs Certification: UL and cUL

MINI CRESCENT CHANDELIER 3 PIECE

Opal acrylic & brushed brass with gold fabric cord & brushed brass steel canopy



Product weight (net): I.I kg

Certification: CE and CB

SUGGESTED



13 3/4 in / 35cm

18.9w, 2700k, 540 lumen, dimmable, max 3 x 25w

27w, 2700k, 760 lumen, dimmable, max 3 x 25w

Cable: $3 \times 300 \text{cm}$ with gold fabric outer, adjustable Cord: $3 \times 118 \ \%$ in with gold fabric outer, adjustable Canopy: H I 3/8 in x Dia 13 3/4 in, brushed brass steel Product weight (net): 10.4 lbs Certification: UL and cUL

31.5w, 2700k, 700 lumen, dimmable, max 5 x 25w

E27, 6.3w LED, 470 lumen, 25,000 hrs, 5 x supplied Cable: $5 \times 300 \text{cm}$ with gold fabric outer, adjustable Ceiling Plate: H 3.5cm x Dia 45cm, brushed brass Product weight (net): 8,25 kg Certification: CE and CB

MINI CRESCENT CEILING LIGHT

Opal acrylic & brushed brass with brushed brass steel canopy



E27, 6.3w LED, 470 lumen, 25,000 hrs, 1 x supplied E26, 9w LED, 800 lumen, 25,000 hrs, 1 x supplied Ceiling Plate: H 3cm x Dia 12cm, brushed brass steel Canopy: H 1 1/8 in x Dia 4 3/4 in, brushed brass steel Product weight (net): 0.95 kg Certification: CE and CB

7 % in / 20cm

9w, 2700k, 380 lumen, dimmable, max 25w

Product weight (net): 2 lbs Certification: UL and cUL

FULCRUM PENDANT LIGHT POLISHED CHROME

2 3/8 in / 6cm

Polished chrome steel with silver fabric cord & polished chrome steel canopy





220-240v

6.3w, 2700k, 470 lumen, dimmable, max 25w


Cable: 300cm with silver fabric outer, adjustable Ceiling Plate: H 3cm x Dia 12cm, polished chrome Product weight (net): 1.05 kg Certification: CE and CB

Certification: UL and cUL

Cord: 118 1/8 in with silver fabric outer, adjustable Canopy: H I 1/8 in x Dia 4 3/4 in, polished chrome Product weight (net): 2.3 lbs

5w, 2700k, 350 lumen, dimmable, max 25w

Matte black steel with black fabric cord & matte black steel canopy



Polished gold steel with gold fabric cord & polished gold steel canopy

FULCRUM PENDANT LIGHT POLISHED GOLD

6.3w, 2700k, 470 lumen, dimmable, max 25w

E27, 6.3w LED, 470 lumen, 25,000 hrs. Lx supplied E26, 5w LED, 350 lumen, 25,000 hrs. Lx supplied Cable: 300cm with gold fabric outer, adjustable Ceiling Plate: H 3cm x Dia 12cm, polished gold Product weight (net): 1.05 kg Certification: CE and CB

5w. 2700k, 350 lumen, dimmable, max 25w

Cord: 118 1/8 in with gold fabric outer, adjustable Canopy: H I 1/8 in x Dia 4 3/4 in, polished gold Product weight (net): 2.3 lbs Certification: UL and cUL

FULCRUM PENDANT LIGHT MATTE BLACK

2 % in / 6cm



12 1/4 in /

6.3w, 2700k, 470 lumen, dimmable, max 25w


Cable: 300cm with black fabric outer, adjustable Ceiling Plate: H 3cm x Dia 12cm, matte black steel Product weight (net): 1.05 kg Certification: CE and CB

5w. 2700k. 350 lumen, dimmable, max 25w Bulb: E27, 6.3w LED, 470 lumen, 25,000 hrs. Lx supplied E26, 5w LED, 350 lumen, 25,000 hrs. Lx supplied Cord: 118 1/8 in with black fabric outer, adjustable

Canopy: H I 1/8 in x Dia 4 3/4 in, matte black steel Product weight (net): 2.3 lbs Certification: UL and cUL Product weight (net): 14 kg

FULCRUM CHANDELIER 3 PIECE POLISHED CHROME FULCRUM CHANDELIER 5 PIECE POLISHED CHROME

Polished chrome steel with silver fabric cord & polished chrome steel canopy





18.9w. 2700k. 960 Jumen, dimmable, max 3 x 25w

Cable: 3×300 cm with silver fabric outer, adjustable Cord: $3 \times 118 \frac{1}{8}$ in with silver fabric outer, adjustable Ceiling Plate: H 3.5cm x Dia 35cm, polished chrome Canopy: H I 3/4 in x Dia 13 3/4 in, polished chrome Product weight (net): 5.45 kg Certification: CE and CB

15w. 2700k. 700 lumen, dimmable, max 3 x 25w

Product weight (net): 12 lbs Certification: UL and cUL

17 3/4 in / 45cm

31.5w. 2700k. 1250 lumen, dimmable, max 5 x 25w 25w. 2700k. 910 lumen, dimmable, max 5 x 25w

Ceiling Plate: H 3.5cm x Dia 45cm, polished chrome Canopy: H $1\frac{3}{6}$ in x Dia $17\frac{3}{4}$ in, polished chrome Product weight (net): 10 kg Certification: CE and CB

Cable: $5 \times 300 \text{cm}$ with silver fabric outer, adjustable Cord: $5 \times 118 \%$ in with silver fabric outer, adjustable Product weight (net): 22 lbs Certification: UL and cUL

FULCRUM CHANDELIER 3 PIECE POLISHED GOLD

Polished gold steel with gold fabric cord & polished gold steel canopy.



18.9w, 2700k, 960 lumen, dimmable, max 3 x 25w

Cable: $3 \times 300 \text{cm}$ with gold fabric outer, adjustable Ceiling Plate: H 3.5cm x Dia 35cm, polished gold Product weight (net): 5.45 kg Certification: CE and CB

13 3/4 in / 35cm

15w, 2700k, 700 lumen, dimmable, max 3 x 25w

Cord: $3 \times 118 \ \%$ in with gold fabric outer, adjustable Canopy: H I 3/8 in x Dia 13 3/4 in, polished gold Product weight (net): 12 lbs Certification: UL and cUL

FULCRUM CHANDELIER 5 PIECE POLISHED GOLD

Polished gold steel with gold fabric cord & polished gold steel canopy. 17 3/4 in / 45cm



31.5w, 2700k, 1250 lumen, dimmable, max 5 x 25w

Cable: 5 x 300cm with gold fabric outer, adjustable Ceiling Plate: H 3.5cm x Dia 45cm, polished gold Product weight (net): 10 kg Certification: CE and CB

25w, 2700k, 910 lumen, dimmable, max 5×25 w Cord: 5 x 118 1/8 in with gold fabric outer, adjustable Canopy: H I % in x Dia 17 ¼ in, polished gold Product weight (net): 22 lbs

Certification: UL and cUL

FULCRUM CHANDELIER 3 PIECE MATTE BLACK

13 3/4 in / 35cm

Matte black steel with black fabric cord & matte black steel canopy.





18.9w, 2700k, 960 lumen, dimmable, max 3 x 25w

Product weight (net): 5.45 kg Certification: CE and CB

110-130v

Cable: 3 x 300cm with black fabric outer, adjustable Cord: 3 x 118 1/8 in with black fabric outer, adjustable Ceiling Plate: H 3.5cm x Dia 35cm, matte black steel Canopy: H 1 3/4 in x Dia 13 3/4 in, matte black steel Product weight (net): I 2 lbs

15w, 2700k, 700 lumen, dimmable, max 3 x 25w

Certification: UL and cUL

FULCRUM CHANDELIER 5 PIECE MATTE BLACK

Matte black steel with black fabric cord & matte black steel canopy.





CAROUSEL XL POLISHED GUNMETAL

5 1/2 in /

Polished gunmetal steel & opal glass with transparent cable, steel tensile wires & polished gunmetal canopy.

31.5w, 2700k, 1250 lumen, dimmable, max 5 x 25w Product weight (net): 10 kg

Certification: CE and CB

25w, 2700k, 910 lumen, dimmable, max 5 x 25w

47 1/4 in / 120cm

Cable: 5 x 300cm with black fabric outer, adjustable Cord: 5 x 118 1/8 in with black fabric outer, adjustable Ceiling Plate: H 3.5cm x Dia 45cm, matte black steel Canopy: H I 3/4 in x Dia 17 3/4 in, matte black steel Product weight (net): 22 lbs Certification: UL and cUL

120w, 2700k, 1150 Jumen, max 60 x 2w LED

Cord: 122 in with transparent casing &

10 x tensile wire, adjustable.

Product weight (net): 61.7 lbs

Certification: UL and cUL

E26, 2w LED, 1000 lumen, 10,000 hrs, 60 x supplied

Canopy: H I 1/8 in x Dia 9 7/8 in, polished gunmetal

CAROUSEL POLISHED GUNMETAL

Polished gunmetal steel & opal glass with transparent cord, steel tensile wires & polished gunmetal canopy. 23 % in / 60cm



5 ½ in / 14cm

Polished chrome steel & opal glass with transparent cord, steel tensile wires & polished chrome canopy,

23 % in / 60cm

60w, 2700k, 1050 lumen, max 30 x 2w LED Bulb:

E27, 2w LED, 100 lumen, 10,000 hrs, 30 x supplied Cable: 310cm with transparent casing & 5 x tensile wire, adjustable.

60w. 2700k. 1050 Jumen. max 30 x 2w LED

Cable: 310cm with transparent casing &

5 x tensile wire, adjustable,

Product weight (net): 14 kg

Certification: CE and CB

E27, 2w LED, 100 lumen, 10,000 hrs, 30 x supplied

Ceiling Plate: H 3cm x Dia 18cm, polished chrome

Ceiling Plate: H 3cm x Dia 18cm, polished gunmetal Certification: CE and CB

CAROUSEL POLISHED CHROME

5 1/2 in a

60w, 2700k, 1050 lumen, max 30 x 2w LED Bulb:

E26. 2w LED. 100 lumen. 10.000 hrs. 30 x supplied Cord: 122 in with transparent casing & 5 x tensile wire, adjustable. Canopy: H I 1/8 in x Dia 7 1/8 in, polished gunmetal

Product weight (net): 30 lbs Certification: UL and cUL

60w. 2700k. 1050 Jumen, max 30 x 2w LED

Cord: 122 in with transparent casing &

5 x tensile wire, adjustable.

Product weight (net): 30 lbs

Certification: UL and cUL

E26, 2w LED, 100 lumen, 10,000 hrs, 30 x supplied

Canopy: H I 1/8 in x Dia 7 1/8 in, polished chrome

Product weight (net): 28 kg Certification: CE and CB

10 x tensile wire, adjustable.

120w, 2700k, 1150 lumen, max 60 x 2w LED

Cable: 310cm with transparent casing &

E27, 2w LED, 100 lumen, 10,000 hrs, 60 x supplied

Ceiling Plate: H 3cm x Dia 25cm, polished gunmetal

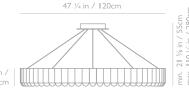
Bulb:

CAROUSEL XL POLISHED CHROME Polished chrome steel & opal glass with transparent cord, steel tensile wires & polished chrome canopy



Product weight (net): 28 kg

Certification: CE and CB



120w, 2700k, 1150 lumen, max 60 x 2w LED E27, 2w LED, 100 lumen, 10,000 hrs, 60 x supplied Cable: 310cm with transparent casing & 10 x tensile wire, adjustable. Ceiling Plate: H 3cm x Dia 25cm, polished chrome

120w. 2700k. 1150 Jumen. max 60 x 2w LED

E26, 2w LED, 1000 lumen, 10,000 hrs, 60 x supplied Cord: 122 in with transparent casing & 10 x tensile wire, adjustable. Canopy: H I 1/8 in x Dia 9 7/8 in, polished chrome Product weight (net): 61.7 lbs Certification: UL and cUL

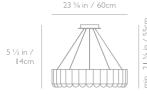
104

103

CAROUSEL POLISHED GOLD

Polished gold steel & opal glass with transparent cord, steel tensile wires & polished gold steel canopy.





60w, 2700k, 1050 lumen, max 30 x 2w LED

Cable: 310cm with transparent casing & 5 x tensile wire, adjustable.

Product weight (net): 14 kg

CAROUSEL MATTE BLACK

Certification: CE and CB

110-130v

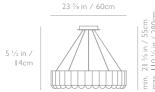
60w, 2700k, 1050 lumen, max 30 x 2w LED

Cord: I 22 in with transparent casing & 5 x tensile wire, adjustable. Ceiling Plate: H 3cm x Dia 18cm, polished gold steel Canopy: H I 1/6 in x Dia 7 1/6 in, polished gold steel

Product weight (net): 30 lbs Certification: UL and cUL

Matte black steel & opal glass with transparent cord, steel tensile wires & matte black steel canopy





60w, 2700k, 1050 lumen, max 30 x 2w LED Bulb:

Cable: 310cm with transparent casing & $5 \times$ tensile wire, adjustable.

Ceiling Plate: H 3cm x Dia 18cm, matte black steel Product weight (net): 14 kg Certification: CE and CB

60w, 2700k, 1050 lumen, max 30 x 2w LED

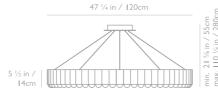
Cord: I 22 in with transparent casing & 5 x tensile wire, adjustable.

Canopy: H I 1/8 in x Dia 7 1/8 in, polished gunmetal Product weight (net): 30 lbs Certification: UL and cUL

CAROUSEL XL POLISHED GOLD

Polished gold steel & opal glass with transparent cable, steel tensile wires & polished gold steel canopy.





120w, 2700k, 1150 lumen, max 60 x 2w LED

E27, 2w LED, 100 lumen, 10,000 hrs, 60 x supplied Cable: 310cm with transparent casing & 10 x tensile wire, adjustable. Ceiling Plate: H 3cm x Dia 25cm, polished gold steel Product weight (net): 28 kg

120w, 2700k, 1150 lumen, max 60 x 2w LED

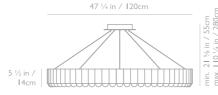
E26, 2w LED, 1000 lumen, 10,000 hrs, 60 x supplied Cord: I 22 in with transparent casing & 10 x tensile wire, adjustable. Canopy: H I 1/8 in x Dia 9 7/8 in, polished gold steel Product weight (net): 61.7 lbs Certification: UL and cUL

CAROUSEL XL MATTE BLACK

Matte black steel & opal glass with transparent cord, steel tensile wires & matte black steel canopy



Certification: CE and CB



120w, 2700k, 1150 lumen, max 60 x 2w LED

E27, 2w LED, 100 Jumen, 10,000 hrs, 60 x supplied Cable: 310cm with transparent casing & 10 x tensile wire, adjustable.

Ceiling Plate: H 3cm x Dia 25cm, matte black steel Product weight (net): 28 kg Certification: CE and CB

120w, 2700k, 1150 lumen, max 60 x 2w LED Bulb:

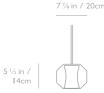
E26. 2w LED. 1000 lumen. 10.000 hrs. 60 x supplied Cord: 122 in with transparent casing & 10 x tensile wire, adjustable.

Canopy: H I $\frac{1}{8}$ in x Dia 9 $\frac{1}{8}$ in, matte black steel Product weight (net): 61.7 lbs Certification: UL and cUL

CHAMBER PENDANT LIGHT SMALL

Carrara marble & crystal with transparent cord and satin white steel canopy.





6.3w. 2700k. 370 Jumen, dimmable, max 25w

Cable: 300cm with transparent casing, adjustable Ceiling Plate: H 3cm x Dia 12cm, satin white steel Product weight (net): 2.7 kg Certification: CE and CB

4w. 2700k. I 00 lumen, dimmable, max 25w

Cord: 118 1/8 in with transparent casing, adjustable Canopy: H I 1/8 in x Dia 4 3/4 in, satin white steel Product weight (net): 5.95 lbs Certification: UL and cUL

CHAMBER PENDANT LIGHT LARGE

Carrara marble & crystal with transparent cord and satin white steel canopy. 6 ¾ in / 17cm







6.3w. 2700k. 370 lumen, dimmable, max 25w

E27, 6.3w LED, 470 lumen, 25,000 hrs, I x supplied Cable: 300cm with transparent casing, adjustable Ceiling Plate: H 3cm x Dia 12cm, satin white steel Product weight (net): 3.3 kg Certification: CE and CB

4w. 2700k. 100 lumen, dimmable, max 25w

E26, 4w LED, 200 lumen, 25,000 hrs, I x supplied Cord: 118 1/8 in with transparent casing, adjustable Canopy: H I 1/8 in x Dia 4 3/4 in, satin white steel Product weight (net): 7.2 lbs Certification: UL and cUL

CHAMBER CHANDELIER 3 PIECE

Carrara marble & crystal with transparent cord and satin white steel canopy. 13 ¾ in / 35cm



SUGGESTED

18.9w, 2700k, 940 lumen, dimmable, max 3 x 25w

Cable: $3 \times 300 \text{cm}$ with transparent casing, adjustable $\,$ Cord: $3 \times 118 \, \frac{1}{9} \, \text{in w. transparent casing, adjustable}$ Ceiling Plate: H 3.5cm x Dia 35cm, satin white steel Canopy: H I \(^3\)% in x Dia I 3 \(^3\)4 in, satin white steel Product weight (net): 9.9 kg Certification: CE and CB

12w, 2700k, 850 lumen, dimmable, max 3 x 25w

Product weight (net): 21.8 lbs Certification: UL and cUL

CHAMBER CHANDELIER 5 PIECE

Carrara marble & crystal with transparent cord and satin white steel canopy. 17 3/4 in / 45cm



SUGGESTED



31.5w, 2700k, 1220 lumen, dimmable, max $5 \times 25w$ 20w, 2700k, 1100 lumen, dimmable, max $5 \times 25w$

Product weight (net): 14.85 kg Certification: CE and CB

E27, 6.3w LED, 470 lumen, 25,000 hrs, 5 x supplied E26, 4w LED, 200 lumen, 25,000 hrs, 5 x supplied $Cable: 5 \times 300 cm \ with \ transparent \ casing, \ adjustable \\ Cord: 5 \times 118 \ \% \ in \ w. \ transparent \ casing, \ adjustable$ Ceiling Plate: H 3.5cm x Dia 45cm, satin white steel Canopy: H 1 % in x Dia 17 ¼ in, satin white steel Product weight (net): 32.7 lbs Certification: UL and cUL

TUBE LIGHT BRUSHED BRASS

Carrara marble & brushed brass steel with transparent cord, tensile wires & brushed brass steel canopies.



Certification: CE



220-240v IIIumination: Illumination 15w, 2700k, 800 lumen, dimmable, 15w, 2700k, 800 lumen, dimmable 220-240vAC Input, 24VDC Output I 10-I 30vAC Input, 24VDC Output Separate LED driver required Separate LED driver required Cable: 300cm with transparent casing Cord: 118 1/8 in with transparent casing & 2 x steel tensile wire, adjustable & 2 x steel tensile wire, adjustable Ceiling Plate: 2 x, H 3cm x Dia 12cm, brushed brass Product weight (net): 3.65 kg

4 3/4 in / 12cm

TUBE WALL LIGHT BRUSHED BRASS

39 ¾ in / 100cm

Carrara marble & brushed brass steel with brushed brass steel sconces

Canopy: 2 x, H I 1/8 in x Dia 4 3/4 in, brushed brass Product weight (net): 8 lbs

110-130v

Certification: CE

220-240v Illumination

E Children

15w, 2700k, 800 lumen, dimmable, 220-240vAC Input, 24VDC Output Separate LED driver required Cable: 300cm with transparent casing & 2 x steel tensile wire, adjustable Ceiling Plate: 2 x, H 3cm x Dia 12cm, polished chr Product weight (net): 3.65 kg

Carrara marble & polished chrome steel with transparent cord, tensile wires & polished chrome steel canopies

7 % in / 20cm

15w, 2700k, 800 lumen, dimmable, 110-130vAC Input, 24VDC Output Separate LED driver required Cord: 118 1/8 in with transparent casing & 2 x steel tensile wire, adjustable ne Canopy: 2 x, H I 1/8 in x Dia 4 3/4 in, polished chrome Product weight (net): 8 lbs

TUBE WALL LIGHT POLISHED CHROME

Carrara marble & polished chrome steel with polished chrome steel sconces

TUBE LIGHT POLISHED CHROME





15w 2700k 800 lumen dimmable 220-240vAC Input, 24VDC Output Separate LED driver required Wall Fixture: 2 x, H 3cm x Dia 12cm, polished chrome steel Product weight (net): 3.65 kg Certification: CE

15w, 2700k, 800 Jumen, dimmable 110-130vAC Input, 24VDC Output Separate LED driver required Sconce: 2 x, H I 1/8 in x Dia 4 3/4 in, polished chrome steel Product weight (net): 8 lbs

CRYSTAL TUBE LIGHT

15w. 2700k, 800 Jumen, dimmable,

220-240vAC Input, 24VDC Output

Wall Fixture: 2 x, H 3cm x Dia 12cm,

Separate LED driver required


Product weight (net): 3.65 kg

brushed brass steel

Certification: CE

Cut glass & brushed brass or polished chrome with transparent cord, steel tensile wires & matching canopies.





5 ½ in /		
I4cm	III BARE IS	3 100

15w. 2700k. 800 Jumen. dimmable. 220-240vAC Input, 24VDC Output Separate LED driver required Cable: 300cm with transparent casing & 2 x steel tensile wire, adjustable Ceiling Plate: 2 x, H 3cm x Dia 12cm, matching finish Product weight (net): 2.85 kg Certification: CE

Illuminatio 15w. 2700k. 800 Jumen. dimmable. I 10-130vAC Input, 24VDC Output

15w, 2700k, 800 Jumen, dimmable.

110-130vAC Input, 24VDC Output

Sconce: 2 x, H I 1/8 in x Dia 4 3/4 in,

Separate LED driver required

Product weight (net): 8 lbs

brushed brass steel

Separate LED driver required Cord: I 18 1/8 in with transparent casing & 2 x steel tensile wire, adjustable Canopy: 2 x, H I $\frac{1}{8}$ in x Dia 4 $\frac{3}{4}$ in, matching finish Product weight (net): 6.2 lb

CRYSTAL TUBE WALL LIGHT

Wall Fixture: 2 x, H 3cm x Dia 12cm, brushed bras

Cut glass & brushed brass or polished chrome steel with matching sconces.



polished chrome steel

Certification: CE

Product weight (net): 2.85 kg

220-240v



I00cm 15w. 2700k. 800 Jumen, dimmable. 220-240vAC Input, 24VDC Output Separate LED driver required

15w. 2700k. 800 Jumen. dimmable. 110-130vAC Input, 24VDC Output Separate LED driver required or Sconce: 2 x, H I 1/4 in x Dia 4 3/4 in, brushed brass or polished chrome steel Product weight (net): 6.2 lbs

PRODUCT DETAILS MAY CHANGE. FOR LATEST INFORMATION PLEASE VISIT WWW.LEEBROOM.COM

105

PRODUCT DETAILS MAY CHANGE. FOR LATEST INFORMATION PLEASE VISIT WWW.LEEBROOM.COM

CLEAR CRYSTAL BULB

Hand-cut clear crystal globe and detachable LED fitting.





E27, 2w LED, 100 lumen, 10,000 hrs, 1 x supplied Product weight (net): 0.2 kg Certification: CE and CB

2w, 2700k, 100 lumen, dimmable, max 2w LED 2w, 2700k, 100 lumen, dimmable, max 2w LED

E26, 2w LED, 100 lumen, 10,000 hrs, 1 x supplied Product weight (net): 0.4 lbs Certification: UL and cUL

FROSTED CRYSTAL BULB

Hand-cut frosted crystal globe and detachable LED fitting.





3 ½ in / 9cm

2w, 2700k, 100 lumen, dimmable, max 2w LED E27, 2w LED, 100 lumen, 10,000 hrs, 1 x supplied Product weight (net): 0.2 kg Certification: CE and CB

2w, 2700k, 100 lumen, dimmable, max 2w LED

E26, 2w LED, 100 lumen, 10,000 hrs, 1 x supplied Product weight (net): 0.4 lbs Certification: UL and cUL

CLEAR CRYSTAL BULB PENDANT BRUSHED BRASS

3 ½ in / 9cm

Clear crystal & brushed brass steel with gold fabric cord and brushed brass steel canopy



7 1/e in /

2w. 2700k, 100 lumen, dimmable, max 2w LED

E27, 2w LED, 100 lumen, 10,000 hrs, 1 x supplied Cable: 300cm with gold fabric outer, adjustable Ceiling Plate: H 3cm x Dia 12cm, brushed brass steel Product weight (net): 0.6 kg Certification: CE and CB

2w, 2700k, 100 lumen, dimmable, max 2w LED

E26, 2w LED, 100 Jumen, 10,000 hrs, 1 x supplied Cord: 118 1/8 in with gold fabric outer, adjustable Canopy: H I 1/8 in x Dia 4 3/4 in, brushed brass steel Product weight (net): 1.3 lbs Certification: UL and cUL

FROSTED CRYSTAL BULB PENDANT BRUSHED BRASS

3 ½ in / 9cm

ystal & brushed brass steel with gold fabric cord and brushed brass steel canopy



7 1/s in / 18cm



2w. 2700k, 100 lumen, dimmable, max 2w LED

E27. 2w LED. 100 lumen, 10,000 hrs. 1 x supplied Cable: 300cm with gold fabric outer, adjustable Product weight (net): 0.6 kg Certification: CE and CB

2w. 2700k. 100 lumen, dimmable, max 2w LED Bulb:

E26. 2w LED. 100 lumen. 10.000 hrs. 1 x supplied Cord: 118 1/8 in with gold fabric outer, adjustable Ceiling Plate: H 3cm x Dia 12cm, brushed brass steel Canopy: H I $\frac{1}{8}$ in x Dia 4 $\frac{3}{4}$ in, brushed brass steel Product weight (net): 1.3 lbs Certification: UL and cUL

CLEAR CRYSTAL BULB PENDANT POLISHED CHROME

3 ½ in / 9cm

Clear crystal & polished chrome steel with silver fabric cord and polished chrome steel canopy



2w. 2700k. 100 lumen, dimmable, max 2w LED

E27, 2w LED, 100 lumen, 10,000 hrs, 1 x supplied Cable: 300cm with silver fabric outer, adjustable Ceiling Plate: H 3cm x Dia 12cm, polished chrome Product weight (net): 0.6 kg Certification: CE and CB

2w. 2700k. 100 lumen, dimmable, max 2w LED

E26, 2w LED, 100 lumen, 10,000 hrs, 1 x supplied Cord: 118 1/8 in with silver fabric outer, adjustable Canopy: H I 1/8 in x Dia 4 3/4 in, polished chrome Product weight (net): 1.3 lbs Certification: UL and cUL

FROSTED CRYSTAL BULB PENDANT POLISHED CHROME

Frosted crystal & polished chrome steel with silver fabric cord and polished chrome steel canopy 3 ½ in / 9cm



18cm



2w. 2700k. 100 lumen, dimmable, max 2w LED

E27, 2w LED, 100 lumen, 10,000 hrs, 1 x supplied Cable: 300cm with silver fabric outer, adjustable Ceiling Plate: H 3cm x Dia 12cm, polished chrome Product weight (net): 0.6 kg Certification: CE and CB

2w. 2700k. 100 lumen, dimmable, max 2w LED

E26, 2w LED, 100 lumen, 10,000 hrs, 1 x supplied Cord: 118 1/8 in with silver fabric outer, adjustable Canopy: H I 1/8 in x Dia 4 3/4 in, polished chrome Product weight (net): I.3 lbs Certification: UL and cUL

CLEAR CRYSTAL BULB TABLE LAMP

Clear crystal & polished gold steel base with gold fabric cord and in-line switch.



2w, 2700k, 100 lumen, dimmable, max 2w LED E27, 2w LED, 100 lumen, 10,000 hrs, 1 x supplied

Cable: 200cm with gold fabric outer, in-line switch & UK or EU plug Product weight (net): 0.9 kg Certification: CE and CB

3 ½ in / 9cm

2w, 2700k, 100 lumen, dimmable, max 2w LED

E26, 2w LED, 100 lumen, 10,000 hrs, 1 x supplied Cord: 78 $^{3}\!/_{\!4}$ in with gold fabric outer, in-line switch & US plug

Product weight (net): 1.9 lbs Certification: UL and cUL

FROSTED CRYSTAL BULB TABLE LAMP

Frosted crystal & polished gold steel base with gold fabric cord and in-line switch.





3 ½ in / 9cm

2w, 2700k, 100 lumen, dimmable, max 2w LED

E27, 2w LED, 100 lumen, 10,000 hrs, $1 \times supplied$ Cable: 200cm with gold fabric outer, in-line switch & UK or EU plug

Product weight (net): 0.9 kg Certification: CE and CB

2w, 2700k, 100 lumen, dimmable, max 2w LED

E26, 2w LED, 100 lumen, 10,000 hrs, 1 x supplied Cord: 78 $^{3}\!/_{\!4}$ in with gold fabric outer, in-line switch & US plug

Product weight (net): 1.9 lbs Certification: UL and cUL

CLEAR CRYSTAL BULB CHANDELIER 3 PIECE BRUSHED BRASS

13 3/4 in / 35cm

Clear crystal & brushed brass steel with gold fabric cord and brushed brass steel canopy



35 3/8 in .

6w, 2700k, 200 lumen, dimmable, max 3 x 2w LED E27, 2w LED, 100 lumen, 10,000 hrs, 3 x supplied Cable: 3 x 300cm with gold fabric outer, adjustable

Ceiling Plate: H 3.5cm x Dia 35cm. brushed brass steel Product weight (net): 4.25 kg Certification: CE and CB

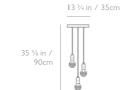
110-130v

6w, 2700k, 200 lumen, dimmable, max 3 x 2w LED E26, 2w LED, 100 lumen, 10,000 hrs, 3 x supplied Cord: 3 x 118 1/8 in with gold fabric outer, adjustable

Canopy: H I 3/8 in x Dia 13 3/4 in. brushed brass steel Product weight (net): 9.3 lbs Certification: UL and cUL

CLEAR CRYSTAL BULB CHANDELIER 3 PIECE POLISHED CHROME

Clear crystal & polished chrome steel with silver fabric cord and polished chrome steel canopy



6w. 2700k, 200 lumen, dimmable, max 3 x 2w LED E27, 2w LED, 100 lumen, 10,000 hrs, 3 x supplied Cable: 3 x 300cm with silver fabric outer, adjustable

Ceiling Plate: H 3.5cm x Dia 35cm, polished chrome steel Product weight (net): 4.25 kg Certification: CE and CB

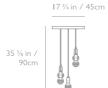
6w, 2700k, 200 lumen, dimmable, max 3 x 2w LED

E26, 2w LED, 100 lumen, 10,000 hrs, 3 x supplied Cord: 3 x 118 1/8 in with silver fabric outer, adjustable Canopy: H I 3 /s in x Dia I3 3 /4 in, Product weight (net): 9.3 lbs Certification: UL and cUL

CLEAR CRYSTAL BULB CHANDELIER 5 PIECE BRUSHED BRASS

Clear crystal & brushed brass steel with gold fabric cord and brushed brass steel canopy.





10w. 2700k. 260 lumen, dimmable, max 5 x 2w LED 10w. 2700k. 260 lumen, dimmable, max 5 x 2w LED E27, 2w LED, 100 lumen, 10,000 hrs, 5 x supplied Cable: $5 \times 300 \text{cm}$ with gold fabric outer, adjustable Ceiling Plate: H 3.5cm x Dia 45cm, brushed brass steel Product weight (net): 7.05 kg

Certification: UL and cUL

E26, 2w LED, 100 lumen, 10,000 hrs, 5 x supplied Cord: $5 \times 118 \ \frac{1}{8}$ in with gold fabric outer, adjustable Canopy: H I 3/8 in x Dia 17 3/4 in, brushed brass steel Product weight (net): 15.5 lbs

CLEAR CRYSTAL BULB CHANDELIER 5 PIECE POLISHED CHROME

Clear crystal & polished chrome steel with silver fabric cord and polished chrome steel canopy.

17 3/4 in / 45cm



Certification: CE and CB



10w, 2700k, 260 lumen, dimmable, max 5 x 2w LED E27, 2w LED, 100 lumen, 10,000 hrs, 5 x supplied Cable: 5 x 300cm with silver fabric outer, adjustable Ceiling Plate: H 3.5cm x Dia 45cm, polished chrome steel Product weight (net): 7.05 kg Certification: CE and CB

10w, 2700k, 260 lumen, dimmable, max 5 x 2w LED E26, 2w LED, 100 lumen, 10,000 hrs, 5 x supplied Cord: 5 x 118 1/8 in with silver fabric outer, adjustable Canopy: H I 3/8 in x Dia 17 3/4 in. polished chrome steel Product weight (net): 15.5 lbs Certification: UL and cUL

FROSTED CRYSTAL BULB CHANDELIER 3 PIECE BRUSHED BRASS

Frosted crystal & brushed brass steel with gold fabric cord and brushed brass steel canopy

13 3/4 in / 35cm



35 ¾ in / 90cm

6w, 2700k, 200 lumen, dimmable, max 3 x 2w LED E27, 2w LED, 100 lumen, 10,000 hrs, 3 x supplied Cable: 3 x 300cm with gold fabric outer, adjustable Ceiling Plate: H 3.5cm x Dia 35cm.

brushed brass steel Product weight (net): 4.25 kg Certification: CE and CB

6w, 2700k, 200 lumen, dimmable, max 3 x 2w LED E26, 2w LED, 100 lumen, 10,000 hrs, 3 x supplied Cord: 3 x 118 1/8 in with gold fabric outer, adjustable Canopy: H I 3/8 in x Dia 13 3/4 in.

brushed brass steel

Product weight (net): 9.3 lbs

Certification: UL and cUL

FROSTED CRYSTAL BULB CHANDELIER 3 PIECE POLISHED CHROME

Frosted crystal & polished chrome steel with silver fabric cord and polished chrome steel canopy

13 ¾ in / 35cm



35 % in / 90cm

6w. 2700k, 200 lumen, dimmable, max 3 x 2w LED E27, 2w LED, 100 lumen, 10,000 hrs, 3 x supplied Cable: 3 x 300cm with silver fabric outer, adjustable Ceiling Plate: H 3.5cm x Dia 35cm, polished chrome steel Product weight (net): 4.25 kg Certification: CE and CB

6w, 2700k, 200 lumen, dimmable, max 3 x 2w LED E26, 2w LED, 100 lumen, 10,000 hrs, 3 x supplied Cord: 3 x 118 1/8 in with silver fabric outer, adjustable Canopy: H I 3/8 in x Dia 13 3/4 in, polished chrome steel Product weight (net): 9.3 lbs Certification: UL and cUL

FROSTED CRYSTAL BULB CHANDELIER 5 PIECE BRUSHED BRASS

Frosted crystal & brushed brass steel with gold fabric cord and brushed brass steel canopy



Ceiling Plate: H 3.5cm x Dia 45cm,

Product weight (net): 7.05 kg

Certification: CE and CB

brushed brass steel

17 3/4 in / 45cm 35 % in /

E27, 2w LED, 100 lumen, 10,000 hrs, 5 x supplied Cable: $5 \times 300 \text{cm}$ with gold fabric outer, adjustable

10w, 2700k, 260 lumen, dimmable, max 5 x 2w LED 10w, 2700k, 260 lumen, dimmable, max 5 x 2w LED E26, 2w LED, 100 lumen, 10,000 hrs, 5 x supplied Cord: $5 \times 118 \, \frac{1}{8}$ in with gold fabric outer, adjustable Canopy: H I 3/8 in x Dia 17 3/4 in,

brushed brass steel

Product weight (net): 15.5 lbs

Certification: UL and cUL

FROSTED CRYSTAL BULB CHANDELIER 5 PIECE POLISHED CHROME

Frosted crystal & polished chrome steel with silver fabric cord and polished chrome steel canopy

17 3/4 in / 45cm





10w, 2700k, 260 lumen, dimmable, max 5 x 2w LED E27, 2w LED, 100 lumen, 10,000 hrs, 5 x supplied Cable: 5 x 300cm with silver fabric outer, adjustable Ceiling Plate: H 3.5cm x Dia 45cm. polished chrome steel Product weight (net): 7.05 kg Certification: CE and CB

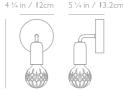
10w, 2700k, 260 lumen, dimmable, max 5 x 2w LED E26, 2w LED, 100 lumen, 10,000 hrs, 5 x supplied Cord: 5 x 118 1/8 in with silver fabric outer, adjustable Canopy: H I 3/8 in x Dia 17 3/4 in. polished chrome steel Product weight (net): 15.5 lbs Certification: UL and cUL

PRODUCT DETAILS MAY CHANGE. FOR LATEST INFORMATION PLEASE VISIT WWW.LEEBROOM.COM

CLEAR CRYSTAL BULB WALL LIGHT

Clear crystal & brushed brass steel with brushed brass steel sconce.





2w, 2700k, 100 lumen, dimmable, max 2w LED

E27, 2w LED, 100 lumen, 10,000 hrs, 1 x supplied Wall Fixture: H 3cm x Dia 12cm, brushed brass steel Sconce: H 1 1/8 in x Dia 4 3/4 in, brushed brass steel Product weight (net): 0.6 kg Certification: CE and CB

110-130v

2w, 2700k, 100 lumen, dimmable, max 2w LED

E26, 2w LED, 100 lumen, 10,000 hrs, 1 x supplied Product weight (net): 1.3 lbs Certification: UL and cUL

FROSTED CRYSTAL BULB WALL LIGHT





2w, 2700k, 100 lumen, dimmable, max 2w LED

E27, 2w LED, 100 lumen, 10,000 hrs, 1 x supplied Product weight (net): 0.6 kg Certification: CE and CB

4 3/4 in / 12 cm 5 1/4 in / 13.2 cm

2w, 2700k, 100 lumen, dimmable, max 2w LED

E26, 2w LED, 100 lumen, 10,000 hrs, 1 x supplied Wall Fixture: H 3cm x Dia 12cm, brushed brass steel Sconce: H I $\frac{1}{2}$ in x Dia 4 $\frac{3}{4}$ in, brushed brass steel Product weight (net): 1.3 lbs Certification: UL and cUL

CLEAR CRYSTAL BULB CEILING LIGHT

Clear crystal & brushed brass steel with brushed brass steel canopy



8 % in / 22.4cm

2w. 2700k, 100 lumen, dimmable, max 2w LED Bulb:

Product weight (net): 0.6 kg Certification: CE and CB

4 ¾ in / 12cm

2w. 2700k, 100 lumen, dimmable, max 2w LED

E27. 2w LED, 100 lumen, 10,000 hrs, 1 x supplied E26, 2w LED, 100 lumen, 10,000 hrs, 1 x supplied Ceiling Plate: H 3cm x Dia 12cm, brushed brass steel Canopy: H I 1/6 in x Dia 4 3/4 in, brushed brass steel Product weight (net): 1.3 lbs Certification: UL and cUL

FROSTED CRYSTAL BULB CEILING LIGHT



8 % in / 22.4cm



4 3/4 in / 12cm

2w. 2700k, 100 lumen, dimmable, max 2w LED

E27, 2w LED, 100 lumen, 10,000 hrs, 1 x supplied Product weight (net): 0.6 kg

2w, 2700k, 100 lumen, dimmable, max 2w LED Bulb:

E26, 2w LED, 100 lumen, 10,000 hrs, 1 x supplied Ceiling Plate: H 3cm x Dia 12cm, brushed brass steel Canopy: H I 1/8 in x Dia 4 3/4 in, brushed brass steel Product weight (net): 1.3 lbs

DECANTERLIGHT CLASSIC SQUARE

Crystal & brushed brass steel with gold fabric cord and brushed brass steel canopy.



63/4 in /



4.5w. 2700k, 460 lumen, dimmable, max 25w LED

E27, 4.5w filament LED, 470 lumen, 15,000 hrs, I x supplied Cable: 300cm with gold fabric outer, adjustable

Ceiling Plate: H 3cm x Dia 12cm, brushed brass steel Canopy: H 1 1/8 in x Dia 4 3/4 in, brushed brass steel Product weight (net): 1.4 kg Certification: CE and CB

3 % in / 10cm

2w. 2700k. 100 lumen, dimmable, max 25w LED

E26, 2w LED, 100 lumen, 10,000 hrs, I x supplied with clear glass cap

Cord: 118 1/8 in with gold fabric outer, adjustable Product weight (net): 3 lbs Certification: UL and cUL

4.5w. 2700k. 460 lumen, dimmable, max 25w LED

I x supplied

DECANTERLIGHT CLASSIC BELL

Crystal & brushed brass steel with gold fabric cord and brushed brass steel canopy.

E27, 4.5w filament LED, 470 lumen, 15,000 hrs,

Cable: 300cm with gold fabric outer, adjustable Product weight (net): 1.2 kg Certification: CE and CB

5 ½ in / 14cm

2w. 2700k. 100 lumen, dimmable, max 25w LED

E26, 2w LED, 100 lumen, 10,000 hrs, I x supplied with clear glass cap

Cord: 118 1/8 in with gold fabric outer, adjustable $\label{eq:Ceiling Plate: H 3cm x Dia 12cm, brushed brass steel Canopy: H I <math>\frac{1}{8}$ in x Dia 4 $\frac{3}{4}$ in, brushed brass steel Canopy: H I $\frac{1}{8}$ in x Dia 4 $\frac{3}{4}$ in, brushed brass steel Canopy: H I $\frac{1}{8}$ in x Dia 4 $\frac{3}{4}$ in, brushed brass steel Canopy: H I $\frac{1}{8}$ in x Dia 4 $\frac{3}{4}$ in, brushed brass steel Canopy: H I $\frac{1}{8}$ in x Dia 4 $\frac{3}{4}$ in, brushed brass steel Canopy: H I $\frac{1}{8}$ in x Dia 4 $\frac{3}{4}$ in, brushed brass steel Canopy: H I $\frac{1}{8}$ in x Dia 4 $\frac{3}{4}$ in, brushed brass steel Canopy: H I $\frac{1}{8}$ in x Dia 4 $\frac{3}{4}$ in x Dia 4 $\frac{3}{4}$ Product weight (net): 2.6 lbs Certification: UL and cUL

DECANTERLIGHT CLASSIC TULIP

Crystal & brushed brass steel with gold fabric cord and brushed brass steel canopy.



Product weight (net): 1.75 kg

Certification: CE and CB

4.5w, 2700k, 460 lumen, dimmable, max 25w LED

E27, 4.5w filament LED, 470 lumen, 15,000 hrs, I x supplied Cable: 300cm with gold fabric outer, adjustable

2w, 2700k, 100 lumen, dimmable, max 25w LED

E26, 2w LED, 100 lumen, 10,000 hrs, I x supplied with clear glass cap

Cord: 118 1/8 in with gold fabric outer, adjustable Ceiling Plate: H 3cm x Dia 12cm, brushed brass steel Canopy: H I 1/6 in x Dia 4 3/4 in, brushed brass steel Product weight (net): 3.85 lbs Certification: UL and cUL

Crystal & brushed brass steel with gold fabric cord and brushed brass steel canopy.



35 % in / 90cm



DECANTERLIGHT CLASSIC CHANDELIER 3 PIECE

13 3/4 in / 35cm

13.5w, 2700k, 780 lumen, dimmable, max 3x 25w LED 6w, 2700k, 200 lumen, dimmable, max 3x 25w LED E27, 4.5w filament LED, 470 lumen, 15,000 hrs,

3 x supplied Cable: 3 x 300cm with gold fabric outer, adjustable Ceiling Plate: H 3.5cm x Dia 35cm, brushed brass Product weight (net): 6.7 kg Certification: CE and CB

 $3 \times \text{supplied}$ with clear glass cap Product weight (net): I 4.7 lbs

E26, 2w LED, 100 lumen, 10,000 hrs, Cord: 3 x 118 1/8 in with gold fabric outer, adjustable Canopy: H I 3/8 in x Dia 13 3/4 in, brushed brass steel

DECANTERLIGHT CLASSIC CHANDELIER 5 PIECE

17 3/4 in / 45cm

Crystal & brushed brass steel with gold fabric cord and brushed brass steel canopy.



35 % in / 90cm



22.5w, 2700k, 1020 lm, dimmable, max 5x 25w LED E27, 4.5w filament LED, 470 lumen, 15,000 hrs. E26, 2w LED, 100 lumen, 10,000 hrs,

5 x supplied Cable: 5 x 300cm with gold fabric outer, adjustable Ceiling Plate: H 3.5cm x Dia 45cm, brushed brass Product weight (net): 13 kg Certification: CE and CB

10w, 2700k, 260 lumen, dimmable, max 5x 25w LED

5 x supplied with clear glass cap Product weight (net): 28.6 lbs

Cord: 5 x 118 1/8 in with gold fabric outer, adjustable Canopy: H I 3/4 in x Dia 17 3/4 in, brushed brass steel Certification: UL and cUL

ACID MARBLE TABLE LAMP

Nero Marquina marble, Carrara marble & yellow optical acrylic with black fabric cord and in-line switch.



15 1/8 in / 38.5cm 8 1/4 in / 21cm

Certification: CE

42w, max 42w Eco-Halogen E27, 42w Eco-Halogen, 420 lumen, 95mm round globe, side mirror, 1 $\times\,\text{supplied}$ Cable: 200cm with black fabric outer, in-line switch & UK or EU plug Product weight (net): 13 kg

42w, max 42w Eco-Halogen E26, bulb not supplied

Cord: 78 3/4 in with black fabric outer, in-line switch & US plug Product weight (net): 29 lbs

FURNITURE & ACCESSORIES

SHADOW CABINET BRUSHED BRASS

Walnut with brushed brass inlay



63 in / 160cm 23 % in

Product weight (net) 100 kg / 220 lbs

Carrara marble & solid brass with traditional engineered clock mechanism. Limited edition of 10. 16 % in / 41.5cm 9 % in / 25cm



TIME MACHINE GRANDFATHER CLOCK

Product weight (net): 160 kg / 353 lbs

HANGING HOOP CHAIR BRUSHED BRASS

Brushed brass plated steel &~100% wool red Kvadrat Divina fabric with brushed brass finish chain.



44 ¼ in / 112.5cm 23 ¼ in / 59cm

Product weight (net): 14.2 kg / 31.3 lbs

> 78 ³/₄ in / 200cm Ceiling fixture not supplied.

HANGING HOOP CHAIR MATTE BLACK

Matte black steel & 100% wool red Kvadrat Divina fabric with matte black chain.



Product weight (net): 14.2 kg / 31.3 lbs

78 3/4 in / 200cm

supplied.

Ceiling fixture not

SPLIT MIRROR ROUND

Mirror glass & matte black lacquer frame with oak veneer accents.



22 kg / 48.5 lbs

SPLIT MIRROR LONG Mirror glass & matte black lacquer frame with oak veneer accents.

25 1/4 in / 64cm I 5/8 in / 4cm



Product weight (net): 25.8 kg / 57 lbs

PRODUCT DETAILS MAY CHANGE. FOR LATEST INFORMATION PLEASE VISIT WWW.LEEBROOM.COM PRODUCT DETAILS MAY CHANGE. FOR LATEST INFORMATION PLEASE VISIT WWW.LEEBROOM.COM

WEDGWOOD VASE ON BLUE RECTANGLE

Ceramic with blue, black and white glazing. Limited edition of 15.



6 3/4 in / 17.2cm

11 3/8 in /

Product weight (net): 4.4 kg / 9.9 lbs

Ceramic with orange, black and white glazing. Limited edition of 15.



Product weight (net): 4.9 kg / 10.8 lbs

7 % in / 20cm 19 3/4 in /

WEDGWOOD VASE ON ORANGE SPHERE

WEDGWOOD ORNAMENTAL VASE ON YELLOW SPHERE

8 1/4 in / 21.1 cm

WEDGWOOD BOWL ON RED SPHERE

Ceramic with red, black and white glazing. Limited edition of 15.



9 % in / 25cm





Ceramic with yellow, black and white glazing. Limited edition of 15.



Product weight (net): 9.5 kg / 20.9 lbs

PODIUM GLOBE WHITE MARBLE

Carrara marble & clear glass.



Product weight (net): 6 kg / 13 lbs

Marquina marble & clear glass.



PODIUM GLOBE BLACK MARBLE

Product weight (net): 6 kg / 13 lbs

FULCRUM CANDLESTICK LARGE

Solid optical crystal. Includes large clear cup tealight candle.



3 1/8 in / 8cm

FULCRUM CANDLESTICK SMALL

Solid optical crystal. Includes large clear cup tealight candle



3 1/8 in / 8cm

13 ¾ in / 35cm

Product weight (net): 3.8 kg / 8.4 lbs

FULCRUM CANDLESTICK WHITE MARBLE LARGE

Carrara marble. Includes large clear cup tealight candle.



Product weight (net): 5 kg / II lbs

Product weight (net):

5 kg / II lbs





Carrara marble. Includes large clear cup tealight candle

Product weight (net): 3.8 kg / 8.4 lbs

FULCRUM CANDLESTICK BLACK MARBLE LARGE

3 1/8 in / 8cm

Marquina marble. Includes large clear cup tealight candle



Product weight (net): 5 kg / II lbs

FULCRUM CANDLESTICK BLACK MARBLE SMALL

FULCRUM CANDLESTICK WHITE MARBLE SMALL

Marquina marble. Includes large clear cup tealight candle



3 1/8 in / 8cm

Product weight (net): 3.8 kg / 8.4 lbs

HALF CUT CHAMPAGNE ROUND

Crystal vessel and crystal decanter stopper base. Etched with Lee Broom crest.



4 3/4 in / 12cm

4 ¾ in / 12cm

Product weight (net): 500 g / 0.8 lbs

4 3/4 in / 12cm



4 3/4 in / 12cm

Product weight (net): 500 g / 0.8 lbs

HALF CUT CHAMPAGNE CONE

Crystal vessel and crystal decanter stopper base. Etched with Lee Broom crest.





Product weight (net): 500 g / 0.8 lbs

HALF CUT CHAMPAGNE DOME

HALF CUT CHAMPAGNE SOUARE

Crystal vessel and crystal decanter stopper base. Etched with Lee Broom crest.

Crystal vessel and crystal decanter stopper base. Etched with Lee Broom crest





HALF CUT WINE ROUND

Crystal vessel and crystal decanter stopper base. Etched with Lee Broom crest.





Product weight (net): 600 g / 0.9 lbs

HALF CUT WINE SQUARE

Crystal vessel and crystal decanter stopper base. Etched with Lee Broom crest





Product weight (net): 600 g / 0.9 lbs

HALF CUT WINE CONE

Crystal vessel and crystal decanter stopper base. Etched with Lee Broom crest.





Product weight (net): 600 g / 0.9 lbs

HALF CUT WINE DOME

Crystal vessel and crystal decanter stopper base. Etched with Lee Broom crest





ON THE ROCK CHAMPAGNE

Crystal vessel & carrara marble base. Etched with Lee Broom logo.





4 3/4 in / 12cm

Product weight (net): 550 g / 0.7 lbs

ON THE ROCK CHAMPAGNE

Crystal vessel & carrara marble base. Etched with Lee Broom logo.



3 ½ in / 9cm

Product weight (net): 500 g / 0.9 lbs

ON THE ROCK CHAMPAGNE

Crystal vessel & carrara marble base. Etched with Lee Broom logo.



Product weight (net): 450 g / 0.8 lbs

112



LEE BROOM

LONDON SHOWROOM

95 Rivington Street, London, EC2A 3AY
Tel: +44 (0)207 820 0742
info@leebroom.com

NEW YORK SHOWROOM

New Showroom Opening Soon Tel: +1 212 804 8477 sales@leebroom.com

> @leebroom www.leebroom.com